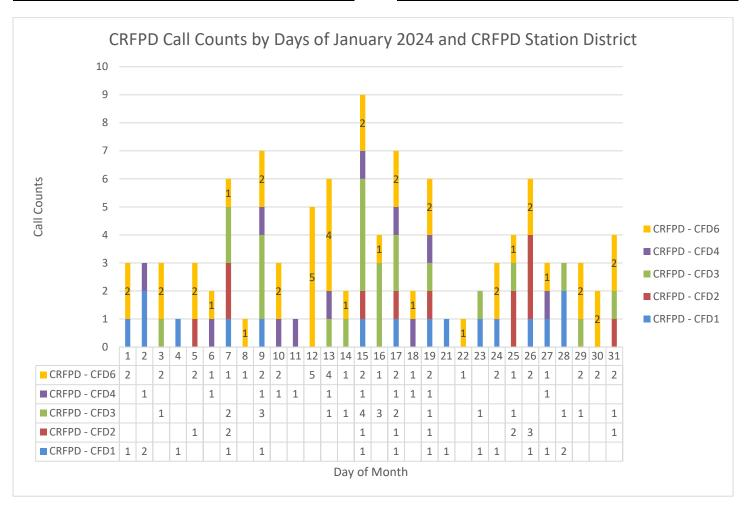
CHIEF'S REPORT February 28, 2024

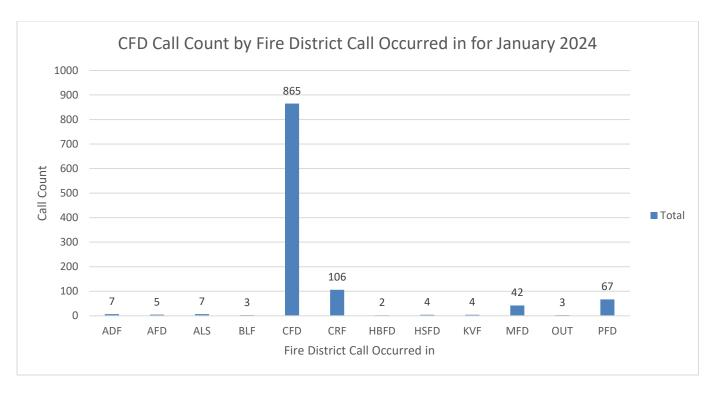
JANUARY INCIDENT COUNT

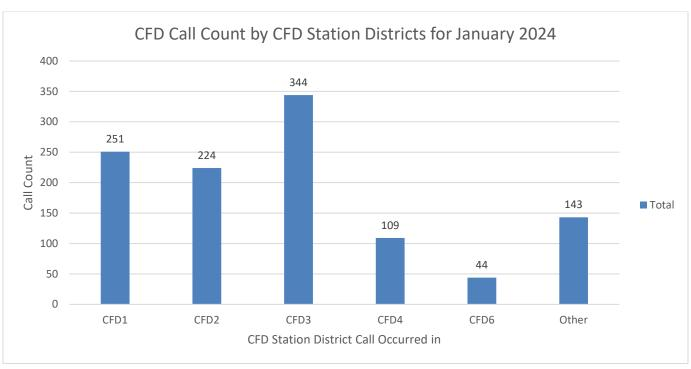
Incident Type Desc	CFD	CRFPD	Other	Total Call Count
Fires	13	2	1	16
Overpressure rupture, Explosion, Overheat (No Fire)	0	0	0	0
Rescue & EMS Call	575	60	118	753
Hazardous Conditions	26	8	0	34
Service Requests	105	13	1	119
Good Intent	73	12	25	110
False Alarms	76	7	0	83
Total Call Count	868	102	145	1115

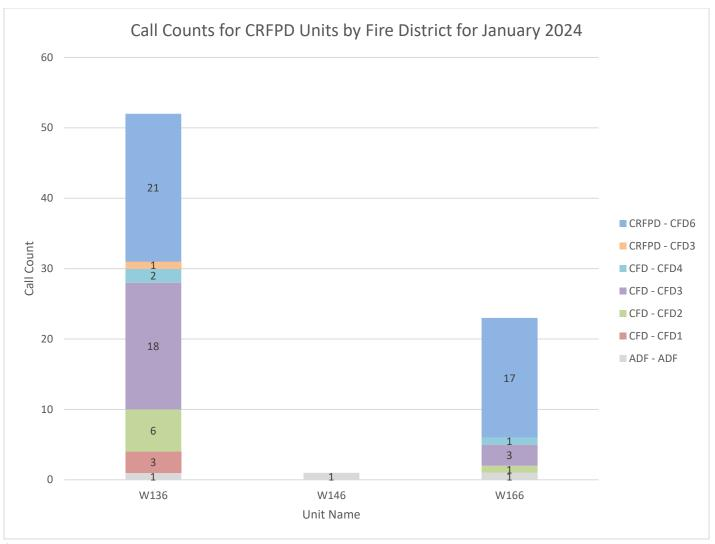
CALENDAR YEAR INCIDENT COUNT

Incident Type Desc	CFD	CRFPD	Other	Total Call Count
Fires	13	2	1	16
Overpressure rupture, Explosion, Overheat (No Fire)	0	0	0	0
Rescue & EMS Call	575	60	118	753
Hazardous Conditions	26	8	0	34
Service Requests	105	13	1	119
Good Intent	73	12	25	110
False Alarms	76	7	0	83
Total Call Count	868	102	145	1115

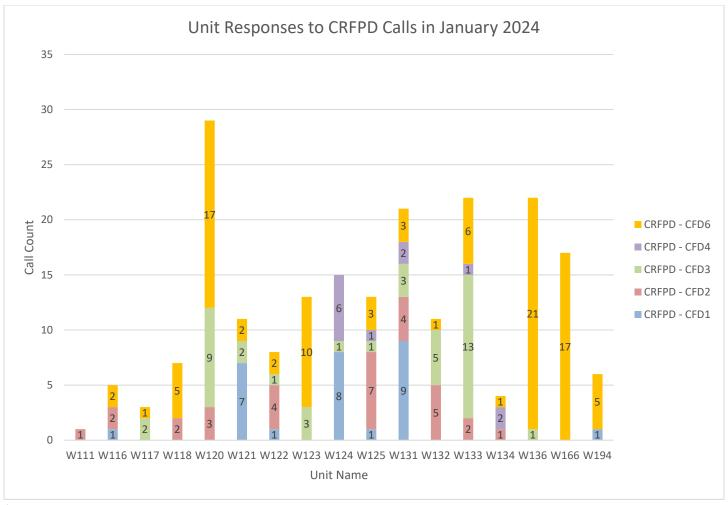








^{*}Note: Multiple units can respond to the same call, these numbers do not represent distinct call counts. It represents how many calls each specific unit responded to.



*Note: Multiple units can respond to the same call, these numbers do not represent distinct call counts. It represents how many calls each specific unit responded to.

GENERAL INFORMATION

- Emergency Manager Report
- Emergency Manager Replacement Timeline (June 24)
- Network in a Box (Locke Station Internet)
 - o Walk through next week then installation shortly after
- Oak Creek Draft Site Drill
 - o April 23, 25, and 26
- Station 6 LT Change
- Report on District owned apparatus and condition spreadsheet
- New Volunteer Recruitment
 - Spring Break Academy
 - 0 4-8
- Current Tenders
 - o 141 (City Owned) will be done before this Fire Season
 - CRFPD Tenders No Timeline (waiting on the contractor to visit)